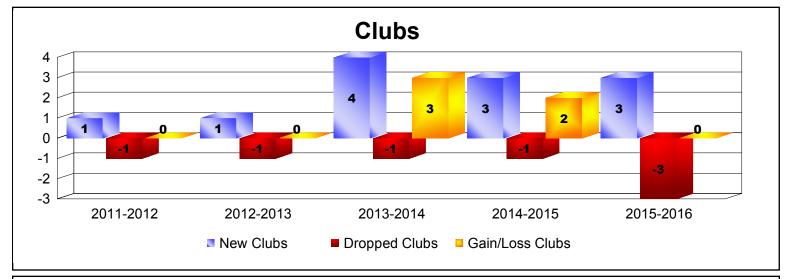
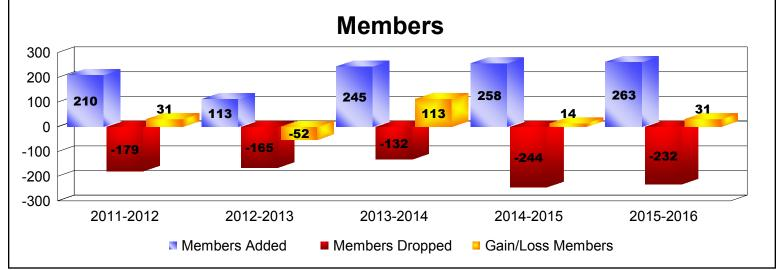
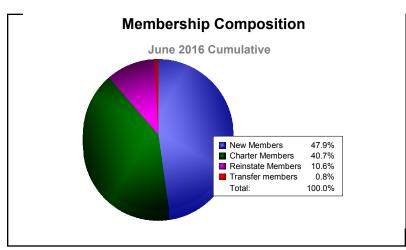
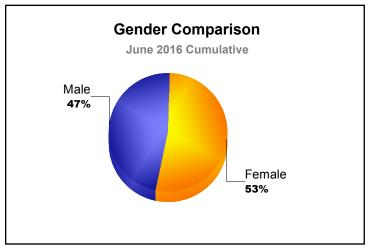
District B 8 As of June 2016 Cumulative

Year	New Clubs	Dropped Clubs	Gain/ Loss Clubs	New Members	Charter Members	Reinstate Members	Transfer Members	Total Member Added	Total Members Dropped	Gain/ Loss Members
2011-2012	1	-1	0	111	21	77	1	210	-179	31
2012-2013	1	-1	0	85	26	2	0	113	-165	-52
2013-2014	4	-1	3	133	100	11	1	245	-132	113
2014-2015	3	-1	2	137	79	36	6	258	-244	14
2015-2016	3	-3	0	126	107	28	2	263	-232	31
Average	2	-1	1	118	67	31	2	218	-190	27









MBR0065 Page 1 of 1 9/15/2016 10:46:33AM